


# UM-1

# **Miniature Leaded Crystal**

- Wide frequency range
- Tight specifications available
- Fundamental mode up to 55.0MHz





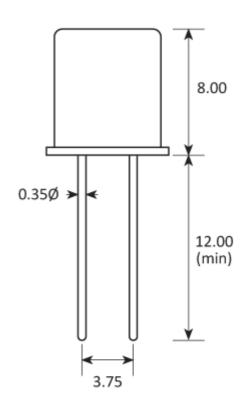
Parameter	Option Code
Frequency	
Calibration tolerance	
Any	
	L
±7.5ppm	Μ
±10ppm	1
±20ppm	2
±30ppm	3
Temperature stability	
Any	
±5ppm	L
±7.5ppm	Μ
±10ppm	1
±15ppm	Р
±20ppm	2
±30ppm	3
Operating temperature range	
Any	
0 to +50°C	0
-10 to +60°C	1
-20 to +70°C	2
-30 to +80°C	3
-40 to +85°C	4
Circuit condition	
Any	
12pF	В
16pF	D
20pF	F
30pF	J
Series resonant	S
Oscillation mode	
Any	
Fundamental	F
3rd overtone	3
5th overtone	5
7th overtone	7

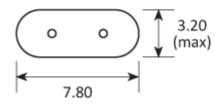


## **SPECIFICATIONS**

Frequency range	3.579 ~ 300MHz	
Dimensions	7.8 x 3.2 x 8.0mm	
Package	Resistance weld	
Storage	-40 to +85°C	
temperature range		
Static capacitance	7pF max	
(C <sub>0</sub> )		
Equivalent series	200Ω max (3.5 ~ 4.99MHz)	
resistance	150Ω max (5.0 ~ 5.99MHz)	
	120Ω max (6.0 ~ 6.99MHz)	
	100Ω max (7.0 ~ 7.99MHz)	
	90Ω max (8.0 ~ 9.99MHz)	
	40Ω max (10.0 ~ 15.99MHz)	
	30Ω max (16.0 ~ 54.99MHz)	
	45Ω max (30.0 ~ 49.99MHz, 3rd OT)	
	60Ω max (50.0 ~ 100MHz, 3rd OT)	
	90Ω max (60.0 ~ 150MHz, 5th OT)	
	150Ω max (130 ~ 300MHz, 7th OT)	
Ageing	±3ppm max first year	
Test drive level	100µW	

#### **PACKAGE DRAWING**





Dimensions in mm



#### **ORDERING INFORMATION**

To request a quotation for the UM-1 please use the configurable options form to choose the options you require and then submit your configured product to our team. Our expert advisers are always happy to help with your requirements and can be contacted on +44 1460 256 100 or at sales@golledge.com.

Following product selection you will be issued with a seven character Golledge part number. Your Golledge part number is the internationally accepted Golledge manufacturing part number (MPN) that should be used for all project documentation, including bills of materials (BoMs) and purchase orders.

If you have any queries regarding any of our documentation our dedicated sales team will be happy to help.

#### **ESR VALUES**

The table shows the maximum ESR values in ohms across the available frequency range of the UM-1.

Frequency	Oscillation Mode	ESR Value/ohms
3.5 ~ 4.99	Fundamental	200
5.0 ~ 5.99	Fundamental	150
6.0 ~ 6.99	Fundamental	120
7.0 ~ 7.99	Fundamental	100
8.0 ~ 9.99	Fundamental	90
10.0 ~ 15.9	Fundamental	40
16.0 ~ 55.0	Fundamental	30
30.0 ~ 49.0	3rd Overtone	45
50.0 ~ 100	3rd Overtone	60
60.0 ~ 150	5th Overtone	90
130 ~ 300	7th Overtone	150

## **HANDLING & STORAGE**

Human Body Model (HBM) 1A (250V to <500V)

#### CONSTRUCTION

Resistance weld

**⊘**™

Moisture Sensitivity Level (MSL): 1 (or not applicable)



## COMPLIANCE

Please refer to our **DOCUMENTS** section for more information.



Eead-free (< 0.1% by weight )



RoHS compliant with no exemptions.



REACH compliant.



AulTa Sn W Free of conflict minerals.



Free from halogens.



Rree from ozone-depleting substances.