

OM7605C8

Low Power 32.768kHz SM Oscillator

- Ultra low power consumption
- Ultra-miniature 32.768kHz oscillator
- Tight frequency tolerance
- Optional AEC-Q200 qualification
- High shock and vibration resistance



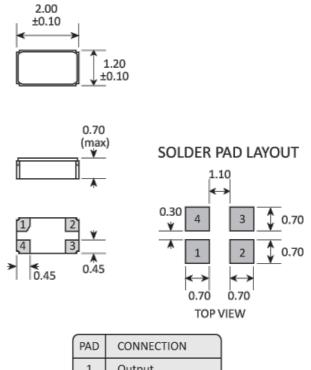
CONFIGURABLE OPTIONS		
Parameter	Option Code	
Calibration tolerance		
±20ppm max	В	
Qualification		
Any		
Commercial		
AEC-Q200 (Automotive)	А	



SPECIFICATIONS

Frequency	32.768kHz
Dimensions	2.0 x 1.2 x 0.7mm
Operating	-40 to +85°C
temperature range	
Turnover temperature (T ₀)	+25°C ±5°C
Frequency / temp coefficient	-0.035ppm/°C ² ±10%
Storage temperature range	-55 to +125°C
Supply voltage (V _{DD})	Operable from 1.6 ~ 5.5V
Supply current (backup	0.45µA typ, 0.65µA max
mode)	(V _{DD} 3.0V, output disabled)
Logic levels	'0' level = +0.4V max
	'1' level = V_{DD} -0.4V min
Waveform symmetry	40:60 max @ 50%V _{DD}
Driving ability	CMOS
Voltage coefficient	±3ppm/V max
Rise / fall time	30ns typ, 70ns max
Start up time	50ms typ, 500ms max @ 25° C
Enable / disable	Control via pad 3
function	
Ageing	±3ppm max first year @ 25°C
Shock resistance	±5ppm, 5,000g, 0.3ms ½-sine
Vibration resistance	±5ppm, 20g rms 10.0 ~ 2,000Hz
Soldering condition	Reflow, 260°C, 20 sec max
Net mass	5.1mg

PACKAGE DRAWING



PAD	CONNECTION
1	Output
2	Ground
3	Enable / disable
4	Supply

Dimensions in mm



ORDERING INFORMATION

To request a quotation for the OM7605C8 please use the configurable options form to choose the options you require and then submit your configured product to our team. Our expert advisers are always happy to help with your requirements and can be contacted on +44 1460 256 100 or at sales@golledge.com.

Following product selection you will be issued with a seven character Golledge part number. Your Golledge part number is the internationally accepted Golledge manufacturing part number (MPN) that should be used for all project documentation, including bills of materials (BoMs) and purchase orders.

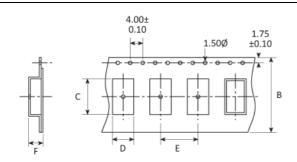
If you have any queries regarding any of our documentation our dedicated sales team will be happy to help.

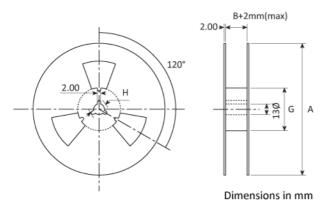
ENABLE / DISABLE FUNCTION

Input (pad 3)	Output (pad 1)
'1' level	Enabled
'0' level	Disabled

Note: Pad 3 should not be allowed to float

TAPE & REEL SPECIFICATION





A:178 / B:8 / C:2.3 / D:1.5 / E:4 / F:0.9 / G:61.5 / H:21

HANDLING & STORAGE



Human Body Model (HBM) 1A (250V to <500V)



Moisture Sensitivity Level (MSL): 1 (or not applicable)



CONSTRUCTION

Ceramic base and metal lid

COMPLIANCE



Lead-free (< 0.1% by weight)



RoHS compliant with no exemptions.

See our

declaration



REACH compliant. See our statement



Au Ta Sn W Free of conflict minerals. See our declaration



Free of Halogens. See our declaration



Free of Ozone-depleting substances. See our

declaration

BLOCK DIAGRAM

