


## GXO-U109K

# 2.8V 7x5mm Oscillator with Power Saving

- Low voltage and low power consumption
- Power saving function
- Ceramic package with metal lid
- Enable / disable tristate function



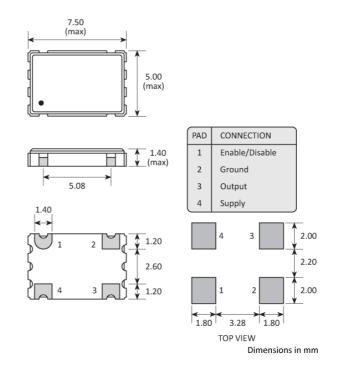
CONFIGURABLE OPTIONS	
Parameter	Option Code
Frequency	
Frequency stability	
Any	
±100ppm	
±50ppm	В
±25ppm	А
Operating temperature range	
Any	
-10 to +70°C	
-40 to +85°C	I



#### **SPECIFICATIONS**

Frequency range	1.8 ~ 160MHz
Dimensions	7.5 x 5.0 x 1.05mm
Storage temperature range	-55 to +125°C
Supply voltage (V <sub>DD</sub> )	+2.8V (±5%)
Supply current	12mA max (1.8 ~ 32.0MHz) 20mA max (32.0 ~ 80.0MHz) 30mA max (80.0 ~ 125MHz) 40mA max (125 ~ 160MHz)
Logic levels	'0' level = 10%V <sub>DD</sub> max '1' level = 90%V <sub>DD</sub> min
Start up time	5ms max (1.8 ~ 32.0MHz) 10ms max (>32.0MHz)
Waveform symmetry	45:55 max (1.8 ~ 50.0MHz) 40:60 max (>50.0MHz)
Driving ability	15pF CMOS
Rise / fall time	5.0ns max (1.8 ~ 80.0MHz) 4.0ns max (>80.0 ~ 125MHz) 3.0ns max (>125 ~ 160MHz)
Enable / disable function	5ms / 150ns (1.8 ~ 32.0MHz) 10ms / 150ns (>32.0MHz)
Stand-by current (power-saving)	10μΑ
Net Mass	137mg

#### **PACKAGE DRAWING**



#### **ORDERING INFORMATION**

To request a quotation for the GXO-U109K please use the configurable options form to choose the options you require and then submit your configured product to our team. Our expert advisers are always happy to help with your requirements and can be contacted on +44 1460 256 100 or at <a href="mailto:sales@golledge.com">sales@golledge.com</a>.

Following product selection you will be issued with a seven character Golledge part number. Your Golledge part number is the internationally accepted Golledge manufacturing part number (MPN) that should be used for all project documentation, including bills of materials (BoMs) and purchase orders.

If you have any queries regarding any of our documentation our dedicated sales team will be happy to help.

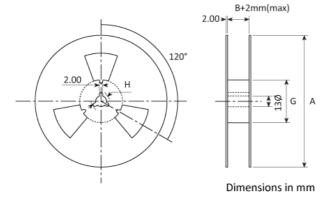
#### **ENABLE / DISABLE FUNCTION**

Input (pad 1)	Output (pad 3)
Open	Enabled
'1' level	Enabled
'0' level	High Impedance



#### **TAPE & REEL SPECIFICATION**

### 4.00± 0.10 1.75 ±0.10 1.75 ±0.10



A:255 B:16 C:7.9 D:5.4 E:8 F:2.5 G:80 H:25

#### **HANDLING & STORAGE**



Human Body Model (HBM) 1A (250V to <500V)



Moisture Sensitivity Level (MSL): 1 (or not applicable)

#### **CONSTRUCTION**

Ceramic base with metal lid

#### **COMPLIANCE**

Please refer to our **DOCUMENTS** section for more information.



Lead-free (< 0.1% by weight)



RoHS compliant with no exemptions.



REACH compliant.



Free of conflict minerals.



Free from halogens.



Free from ozone-depleting substances.