


# GX0-U108L

# 3.3V 7x5mm Oscillator with Power **Saving**

- Standard frequencies held in stock
- Enable / disable tristate function
- Power saving function (P & L variants)



CONFIGURABLE OPTIONS	
Parameter	Option Code
Frequency	
Frequency stability	
* see note below	
Any	
±100ppm	
±50ppm	В
±25ppm	А
±20ppm	D
Operating temperature range	
Any	
-10 to +70°C	
-40 to +85°C	

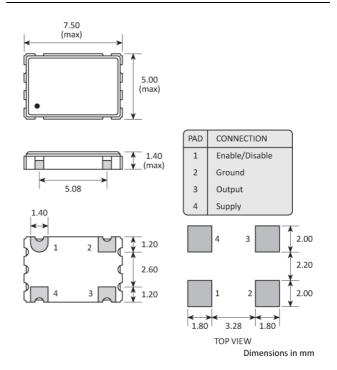
<sup>\*</sup> Frequency stability is inclusive of calibration @ 25°C, operating temperature range, supply voltage change, load change, ageing, shock and vibration.



# **SPECIFICATIONS**

Frequency range	12.0kHz ~ 170MHz					
Dimensions	7.5 x 5.0 x 1.4mm					
Storage temperature range	-55 to +125°C					
Supply voltage (V <sub>DD</sub> )	+3.3V (±0.3V)					
Supply current	12mA max (≤32.0MHz)					
	17mA max (>32.0 ~ 50.0MHz)					
	18mA max (>50.0 ~ 67.0MHz)					
	40mA max (>67.0 ~ 125MHz)					
	50mA max (>125 ~ 170MHz)					
Logic levels	'0' level = 10%V <sub>DD</sub> max					
	'1' level = 90%V <sub>DD</sub> min					
Start up time	5ms max (≤32MHz)					
	10ms max (>32MHz)					
Waveform symmetry	45:55 max (≤50.0MHz)					
	40:60 max (>50.0MHz)					
Driving ability	10 LSTTL					
	15pF CMOS					
Rise / fall time	7ns max (<80.0MHz)					
	4ns max (80.0 ~ 125MHz)					
	3ns max (125 ~ 170MHz)					
Enable / disable function	Tristate (control via pad 1)					
	10ms / 100ns					
Stand-by current	10μΑ					
Net mass	135mg					

# **PACKAGE DRAWING**





#### **ORDERING INFORMATION**

To request a quotation for the GXO-U108L please use the configurable options form to choose the options you require and then submit your configured product to our team. Our expert advisers are always happy to help with your requirements and can be contacted on +44 1460 256 100 or at <a href="mailto:sales@golledge.com">sales@golledge.com</a>.

Following product selection you will be issued with a seven character Golledge part number. Your Golledge part number is the internationally accepted Golledge manufacturing part number (MPN) that should be used for all project documentation, including bills of materials (BoMs) and purchase orders.

If you have any queries regarding any of our documentation our dedicated sales team will be happy to help.

#### **ENABLE / DISABLE FUNCTION**

Input (pad 1)	Output (pad 3)
Open	Enabled
'1' level	Enabled
'0' level	High Impedance

# **MARKING**

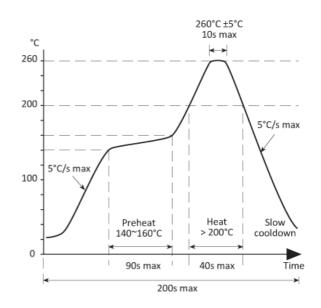


 Pin 1 Marking type: Laser

DC = Date Code in YM, eg. "GF" = Jun 2017

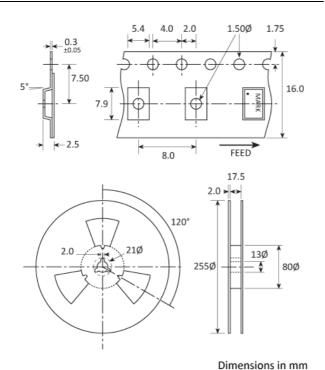
	Α	В	С	D	Ε	F	G	Н	J	K	L	М
Υ	1	2	3	4	5	6	7	8	9	0		
M	Jan	Feb	Mar	Apr	May	Jun	Jul	Aug	Sep	Oct	Nov	Dec

#### **SOLDERING PROFILE**





#### **TAPE & REEL SPECIFICATION**



#### **HANDLING & STORAGE**



Human Body Model (HBM) 1A (250V to <500V)



Moisture Sensitivity Level (MSL): 1 (or not applicable)

## **CONSTRUCTION**

Ceramic body with gold-plated pads Metal lid, seam sealed

## **COMPLIANCE**

Please refer to our **DOCUMENTS** section for more information.



Lead-free (< 0.1% by weight)



RoHS compliant with no exemptions.



REACH compliant.



Free of conflict minerals.



Free from halogens.



Free from ozone-depleting substances.