

GXO-L76J

2.5V Ultra High Frequency LVDS Oscillator with Enable/Disable functionality

- LVDS output
- Wide frequency range
- Enable / disable tristate function
- Short lead times



CONFIGURABLE OPTIONS	
Parameter	Option Code
Frequency	
Frequency stability	
* see note below	
Any	
±50ppm	В
±25ppm	А
Operating temperature range	
Any	
-20 to +70°C	
-40 to +85°C	l

^{*} Frequency stability is inclusive of calibration @ 25°C, operating temperature range, supply voltage change, load change, shock and vibration.

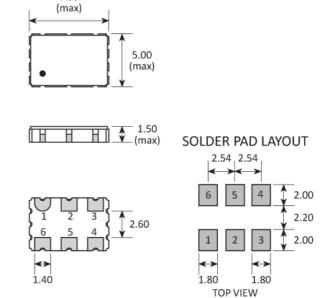


SPECIFICATIONS

Frequency range	10.0 ~ 1500.00MHz
Storage	-55 to +125°C
temperature range	
Supply voltage	+2.5V (±5%)
(V _{DD})	
Supply current	60mA max
Output	LVDS
Offset voltage	1.24V typ
Differential output	0.33V typ
voltage	
Output load	100Ω
Start up time	10ms max
Dimensions	7.5 x 5.0 x 1.5mm
Waveform	45:55 max @ 50%V _{p-p}
symmetry	
Rise / fall time	1.0ns max (20 ~ 80%V _{p-p})
Enable / disable	Tristate (control via pad 1)
function	
Output enable /	10ms / 200ns max
disable time	
Phase jitter RMS	3ps max (> 40MHz), 12kHz~20MHz

PACKAGE DRAWING

7.50



PAD	CONNECTION
1	Enable/Disable
2	Not connected
3	Ground
4	Output 1
5	Output 2
6	Supply

Dimensions in mm



ORDERING INFORMATION

To request a quotation for the GXO-L76J please use the configurable options form to choose the options you require and then submit your configured product to our team. Our expert advisers are always happy to help with your requirements and can be contacted on +44 1460 256 100 or at sales@golledge.com.

Following product selection you will be issued with a seven character Golledge part number. Your Golledge part number is the internationally accepted Golledge manufacturing part number (MPN) that should be used for all project documentation, including bills of materials (BoMs) and purchase orders.

If you have any queries regarding any of our documentation our dedicated sales team will be happy to help.

ENABLE / DISABLE FUNCTION

Input (pad 1)	Output 1 (pad 4)	Output 2 (pad 5)			
Open	Enabled	Enabled			
'1' level (≥0.7 V _{DD})	Enabled	Enabled			
'0' level (≤0.3 V _{DD})	High Impedance	High Impedance			

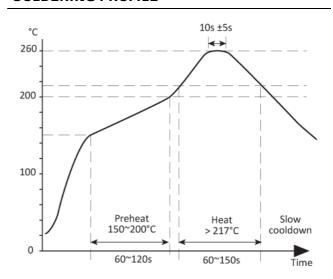
MARKING

GOLLEDGE FREQUENCY • PARTNO DC Pin 1 Marking type: Laser

DC = Date Code in YM, eg. "GF" = Jun 2017

	Α	В	С	D	Ε	F	G	Н	J	K	L	М
Υ	1	2	3	4	5	6	7	8	9	0		
M	Jan	Feb	Mar	Apr	May	Jun	Jul	Aug	Sep	Oct	Nov	Dec

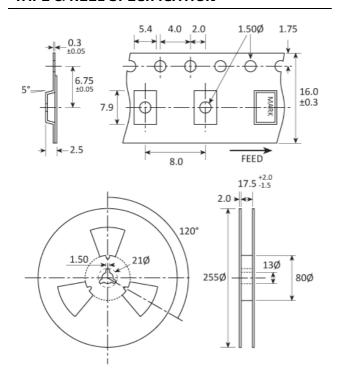
SOLDERING PROFILE



Lead free solderability limits: 260°C ±5°C x 10s ±5s x 2.



TAPE & REEL SPECIFICATION



Dimensions in mm

HANDLING & STORAGE



Human Body Model (HBM) 1A (250V to <500V)



Moisture Sensitivity Level (MSL): 1 (or not applicable)

CONSTRUCTION

Ceramic body with gold-plated pads, Metal lid, seam sealed

COMPLIANCE



Lead-free (< 0.1% by weight)



RoHS compliant with no exemptions.

See our

declaration



REACH compliant. See our statement



Free of conflict minerals. See our declaration



Free of Halogens. See our declaration



Free of Ozone-depleting substances. See our

declaration