

# GXO-L71J

# Low Power 2.5V LVDS Oscillator for High Speed Data Transfer

- LVDS output
- Low phase jitter
- Enable / disable tristate function
- Power saving function
- Fast rise / fall times



CONFIGURABLE OPTIONS	
Parameter	Option Code
Frequency	
Frequency stability	
* see note below	
Any	
±100ppm	
±50ppm	В
±25ppm	А
Operating temperature range	
Any	
-10 to +70°C	
-40 to +85°C	I

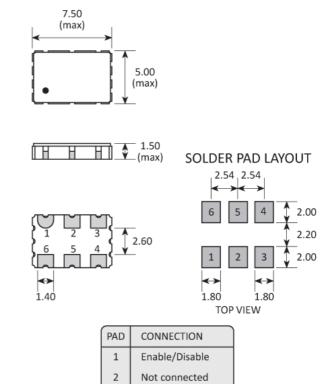
<sup>\*</sup> Frequency stability is inclusive of calibration @ 25°C, operating temperature range, supply voltage change, load change, shock and vibration.



# **SPECIFICATIONS**

Frequency range	75.0 ~ 315MHz
Dimensions	7.5 x 5.0 x 1.5mm
Storage	-55 to +125°C
temperature range	
Supply voltage	+2.5V (±5%)
(V <sub>DD</sub> )	
Supply current	66mA max
Output	LVDS
Offset voltage	1.25V typ
Differential output	0.25V typ
voltage	
Output load	100Ω
Output load Start up time	100Ω 10ms max
	· · · · · ·
Start up time	10ms max
Start up time Waveform	10ms max
Start up time Waveform symmetry	10ms max 45:55 max @ 50%V <sub>P-P</sub>
Start up time Waveform symmetry Rise / fall time	10ms max 45:55 max @ 50%V <sub>P-P</sub> 0.7ns max (20 ~ 80%V <sub>P-P</sub> )
Start up time Waveform symmetry Rise / fall time Enable / disable	10ms max 45:55 max @ 50%V <sub>P-P</sub> 0.7ns max (20 ~ 80%V <sub>P-P</sub> )
Start up time Waveform symmetry Rise / fall time Enable / disable function	10ms max 45:55 max @ 50%V <sub>P-P</sub> 0.7ns max (20 ~ 80%V <sub>P-P</sub> ) Tristate (control via pad 1)
Start up time Waveform symmetry Rise / fall time Enable / disable function Output enable /	10ms max 45:55 max @ 50%V <sub>P-P</sub> 0.7ns max (20 ~ 80%V <sub>P-P</sub> ) Tristate (control via pad 1)
Start up time Waveform symmetry Rise / fall time Enable / disable function Output enable / disable time	10ms max 45:55 max @ 50%V <sub>P-P</sub> 0.7ns max (20 ~ 80%V <sub>P-P</sub> ) Tristate (control via pad 1) 10 ms / 200ns max

# **PACKAGE DRAWING**



3

4

5

6

Ground

Output 1

Output 2

Supply

J Dimensions in mm



# **ORDERING INFORMATION**

To request a quotation for the GXO-L71J please use the configurable options form to choose the options you require and then submit your configured product to our team. Our expert advisers are always happy to help with your requirements and can be contacted on +44 1460 256 100 or at <a href="mailto:sales@golledge.com">sales@golledge.com</a>.

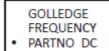
Following product selection you will be issued with a seven character Golledge part number. Your Golledge part number is the internationally accepted Golledge manufacturing part number (MPN) that should be used for all project documentation, including bills of materials (BoMs) and purchase orders.

If you have any queries regarding any of our documentation our dedicated sales team will be happy to help.

#### **ENABLE / DISABLE FUNCTION**

Input (pad 1)	Output 1 (pad 4)	Output 2 (pad 5)			
Open	Enabled	Enabled			
'1' level (≥0.7 V <sub>DD</sub> )	Enabled	Enabled			
'0' level (≤0.3 V <sub>DD</sub> )	High Impedance	High Impedance			

#### **MARKING**

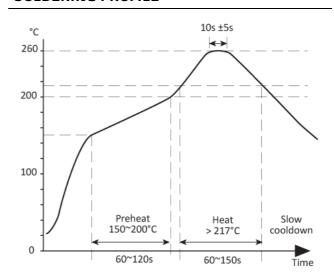


 Pin 1 Marking type: Laser

DC = Date Code in YM, eg. "GF" = Jun 2017

	Α	В	С	D	Ε	F	G	Н	J	K	L	М
Υ	1	2	3	4	5	6	7	8	9	0		
M	Jan	Feb	Mar	Apr	May	Jun	Jul	Aug	Sep	Oct	Nov	Dec

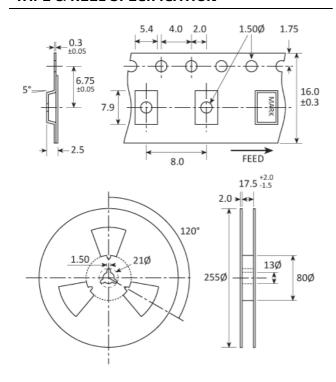
#### **SOLDERING PROFILE**



Lead free solderability limits: 260°C ±5°C x 10s ±5s x 2.



#### **TAPE & REEL SPECIFICATION**



Dimensions in mm

#### **HANDLING & STORAGE**



Human Body Model (HBM) 1A (250V to <500V)



Moisture Sensitivity Level (MSL): 1 (or not applicable)

# **CONSTRUCTION**

Ceramic body with gold-plated pads Metal lid, seam sealed

# **COMPLIANCE**

Please refer to our **DOCUMENTS** section for more information.



Lead-free (< 0.1% by weight)



RoHS compliant with no exemptions.



REACH compliant.



Free of conflict minerals.



Free from halogens.



Free from ozone-depleting substances.