


GX0-7506L

7550 Package Ultra-Low Jitter 3.3V

Oscillator

- Excellent jitter & phase noise characteristics
- Enable / disable tristate function
- Small and medium quantities also available



CONFIGURABLE OPTIONS	
Parameter	Option Code
Frequency	
Frequency stability	
* see note below	
Any	
±25ppm	А
±50ppm	В

^{*} Frequency stability is inclusive of calibration @ 25°C, operating temperature range, supply voltage change, load change, shock and vibration.

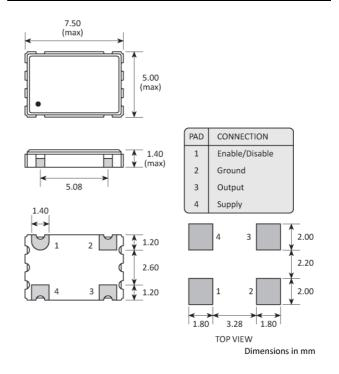


SPECIFICATIONS

Frequency range	12.0 ~ 50.0MHz				
Dimensions	7.5 x 5.0 x 1.4mm				
Operating temperature	-40 to +85°C				
range					
Storage temperature	-55 to +125°C				
range					
Supply voltage (V _{DD})	+3.3V (±10%)				
Supply current	20mA max				
Logic levels	'0' level = $10\%V_{DD}$ max				
	'1' level = 90%V _{DD} min				
Start up time	5ms max				
Waveform symmetry	45:55 max @ 50%V _{DD}				
Driving ability	15pF CMOS				
Rise / fall time	5ns max				
Enable / disable function	Tristate (control via pad 1)				
Phase jitter RMS	0.04ps typ (12kHz ~ 5.0MHz)				
* see note below					
Phase noise (typ @	-101dBc/Hz @ 10Hz				
24.576MHz)	-132dBc/Hz @ 100Hz				
	-155dBc/Hz @ 1kHz				
	-166dBc/Hz @ 10kHz				
	-174dBc/Hz @ 100kHz				
	-175dBc/Hz @ 1MHz				
	-175dBc/Hz @ 5MHz				

^{*} For ultimate performance, a high frequency decoupling capacitor should be connected between supply and ground as close to the oscillator supply pad as possible. Low frequency decoupling should be placed next to the supply source.

PACKAGE DRAWING





ORDERING INFORMATION

To request a quotation for the GXO-7506L please use the configurable options form to choose the options you require and then submit your configured product to our team. Our expert advisers are always happy to help with your requirements and can be contacted on +44 1460 256 100 or at sales@golledge.com.

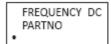
Following product selection you will be issued with a seven character Golledge part number. Your Golledge part number is the internationally accepted Golledge manufacturing part number (MPN) that should be used for all project documentation, including bills of materials (BoMs) and purchase orders.

If you have any queries regarding any of our documentation our dedicated sales team will be happy to help.

ENABLE / DISABLE FUNCTION

Input (pad 1)	Output (pad 3)
Open	Enabled
'1' level	Enabled
'0' level	High Impedance

MARKING

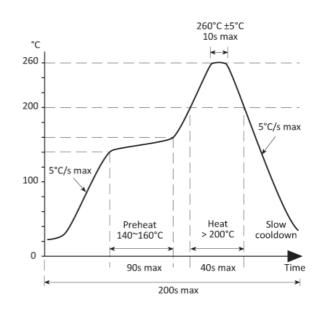


Pin 1
Marking type: Laser

DC = Date Code in YM, eg. "GF" = Jun 2017

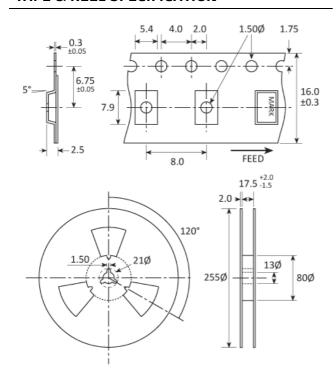
	Α	В	С	D	Е	F	G	Н	J	K	L	М
Υ	1	2	3	4	5	6	7	8	9	0		
M	Jan	Feb	Mar	Apr	May	Jun	Jul	Aug	Sep	Oct	Nov	Dec

SOLDERING PROFILE





TAPE & REEL SPECIFICATION



Dimensions in mm

HANDLING & STORAGE



Human Body Model (HBM) 1A (250V to <500V)



Moisture Sensitivity Level (MSL): 1 (or not applicable)

CONSTRUCTION

Ceramic body with gold-plated pads Metal lid, seam sealed

COMPLIANCE



Lead-free (< 0.1% by weight)



RoHS compliant with no exemptions. See our

declaration



REACH compliant. <u>See our statement</u>



Free of conflict minerals. See our declaration



Free of Halogens. See our declaration



Free of Ozone-depleting substances. <u>See our</u>

declaration