

GX0-7504S

5.0V CMOS Oscillator

- Competitive pricing for high volumes
- Industry standard footprint
- Ceramic package with metal lid
- Enable / disable tristate function



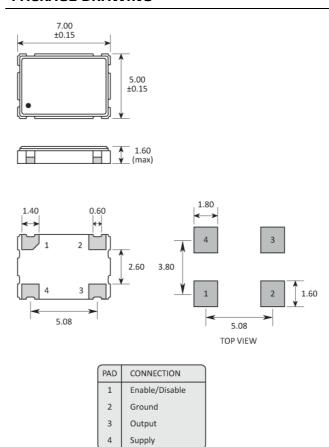
CONFIGURABLE OPTIONS	
Parameter	Option Code
Frequency	
Frequency stability	
* see note below	
Any	
±100ppm max	
±50ppm max	В
±25ppm max	А
Operating temperature range	
Any	
-20 to +70°C	
-40 to +85°C	
-40 to +125°C	Н



SPECIFICATIONS

Frequency range	0.5 ~ 160.0MHz
Dimensions	7.0 x 5.0 x 1.6mm
Storage temperature	-55 to +125°C
range	
Supply voltage (V _{DD})	+5.0V (±10%)
Supply current	23mA max (≤16.0MHz)
	35mA max (>17.0 ~ 80.0MHz)
	80mA max (>81.0 ~ 160.0MHz)
Logic levels	'0' level = $10\%V_{DD}$ max
	'1' level = 90%V _{DD} min
Start up time	10ms max
Waveform symmetry	45:55 @ 50%V _{DD}
Driving ability	15pF CMOS
Rise / fall time	5ns max
Enable / disable	Tristate (control via pad 1)
function	
Ageing	±5ppm / year max

PACKAGE DRAWING



Dimensions in mm

ORDERING INFORMATION

To request a quotation for the GXO-7504S please use the configurable options form to choose the options you require and then submit your configured product to our team. Our expert advisers are always happy to help with your requirements and can be contacted on +44 1460 256 100 or at sales@golledge.com.

Following product selection you will be issued with a seven character Golledge part number. Your Golledge part number is the internationally accepted Golledge manufacturing part number (MPN) that should be used for all project documentation, including bills of materials (BoMs) and purchase orders.

If you have any queries regarding any of our documentation our dedicated sales team will be happy to help.

ENABLE / DISABLE FUNCTION

Input (pad 1)	Output (pad 3)
Open	Enabled
'1' level	Enabled
'0' level	High Impedance



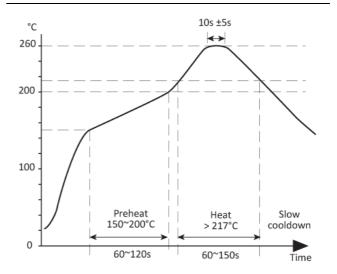
MARKING



DC = Date Code in YM, eg. "GF" = Jun 2017

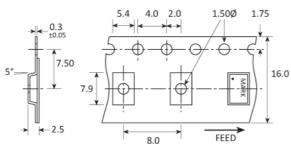
	Α	В	С	D	Ε	F	G	Н	J	K	L	М
Υ	1	2	3	4	5	6	7	8	9	0		
М	Jan	Feb	Mar	Apr	May	Jun	Jul	Aug	Sep	Oct	Nov	Dec

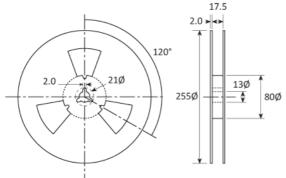
SOLDERING PROFILE



Lead free solderability limits: 260°C ±5°C x 10s ±5s x 2.

TAPE & REEL SPECIFICATION





Dimensions in mm

HANDLING & STORAGE



Human Body Model (HBM) 1A (250V to <500V)



Moisture Sensitivity Level (MSL): 1 (or not applicable)



CONSTRUCTION

Ceramic body with gold-plated pads Metal lid, seam sealed

COMPLIANCE



P6 Lead-free (< 0.1% by weight)



RoHS compliant with no exemptions.

See our

declaration



REACH compliant. See our statement



Au Ta Sn W Free of conflict minerals. See our declaration



Free of Halogens. See our declaration



Free of Ozone-depleting substances. See our

declaration