

# GXO-3301F

# **Ultra-Miniature 1.5V Low Voltage**

## **Oscillator**

- Low 1.5V supply voltage
- Excellent phase jitter
- Enable / disable tristate function
- Ultra-miniature ceramic package with metal lid



CONFIGURABLE OPTIONS	
Parameter	Option Code
Frequency	
Frequency stability	
* see note below	
Any	
±100ppm max	
±50ppm max	В
±25ppm max	А
Operating temperature range	
Any	
-20 to +70°C	
-40 to +85°C	I

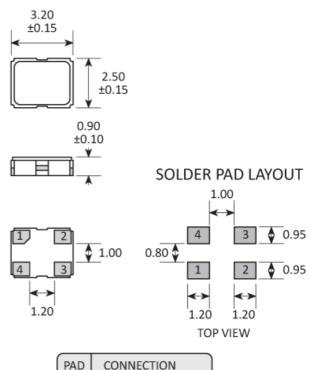
<sup>\*</sup>Frequency stability is inclusive of calibration @ 25°C, operating temperature range, supply voltage change, load change, shock and vibration



### **SPECIFICATIONS**

Frequency range	0.75 ~ 50.0MHz						
Dimensions	3.2 x 2.5 x 1.0mm						
Storage	-55 to +100°C						
temperature range							
Supply voltage (V <sub>DD</sub> )	+1.5V (±5%)						
Supply current	2.5mA max (≤30.0MHz) 3.0mA max (>30.0MHz - 40.0MHz) 3.5mA max (>40.0MHz - 50.0MHz)						
Logic levels	'0' level = 10%V <sub>DD</sub> max '1' level = 90%V <sub>DD</sub> min						
Start up time	10ms max						
Waveform	40:60 @ 50%V <sub>DD</sub>						
symmetry							
Driving ability	15pF CMOS						
Rise / fall time	10ns max						
Enable / disable	Tristate (control via pad 1)						
function	(E/D times 10ms/200ns)						
Period jitter RMS	5ps max						
Phase jitter RMS	1ps max, 12kHz~20MHz						
Ageing	±5ppm / year max						
Net mass	22.4mg						

#### **PACKAGE DRAWING**



PAD	CONNECTION
1	Enable/Disable
2	Ground
3	Output
4	Supply

Dimensions in mm



#### **ORDERING INFORMATION**

To request a quotation for the GXO-3301F please use the configurable options form to choose the options you require and then submit your configured product to our team. Our expert advisers are always happy to help with your requirements and can be contacted on +44 1460 256 100 or at <a href="mailto:sales@golledge.com">sales@golledge.com</a>.

Following product selection you will be issued with a seven character Golledge part number. Your Golledge part number is the internationally accepted Golledge manufacturing part number (MPN) that should be used for all project documentation, including bills of materials (BoMs) and purchase orders.

If you have any queries regarding any of our documentation our dedicated sales team will be happy to help.

#### **ENABLE / DISABLE FUNCTION**

Input (pad 1)	Output (pad 3)					
Open	Enabled					
'1' level	Enabled					
'O' level	High Impedance					

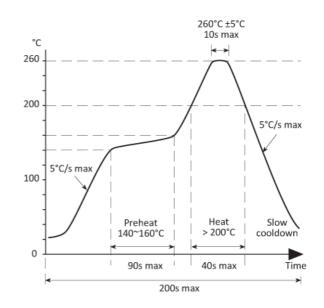
#### **MARKING**

FREQUENCY DC Marking type: Laser

DC = Date Code in YM, eg. "GF" = Jun 2017

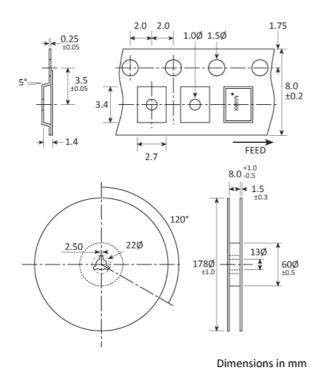
	Α	В	С	D	Е	F	G	Н	J	K	L	М
Υ	1	2	3	4	5	6	7	8	9	0		
М	Jan	Feb	Mar	Apr	May	Jun	Jul	Aug	Sep	Oct	Nov	Dec

#### **SOLDERING PROFILE**





#### **TAPE & REEL SPECIFICATION**



#### **HANDLING & STORAGE**



Human Body Model (HBM) 1A (250V to <500V)



Moisture Sensitivity Level (MSL): 1 (or not applicable)

#### **CONSTRUCTION**

Ceramic body with gold-plated pads Metal lid, seam sealed

#### **COMPLIANCE**

Please refer to our **DOCUMENTS** section for more information.



Lead-free (< 0.1% by weight)



RoHS compliant with no exemptions.



REACH compliant.



Free of conflict minerals.



Free from halogens.



Free from ozone-depleting substances.