


GX0-3201E

2520 Ultra-Miniature 1.2V Oscillator

- Low 1.2V supply voltage
- Excellent phase jitter
- Enable / disable tristate function
- Miniature 2520 ceramic package with metal lid



CONFIGURABLE OPTIONS	
Parameter	Option Code
Frequency	
Frequency stability	
* see note below	
Any	
±100ppm max	
±50ppm max	В
±25ppm max	А
Operating temperature range	
Any	
-20 to +70°C	
-40 to +85°C	I

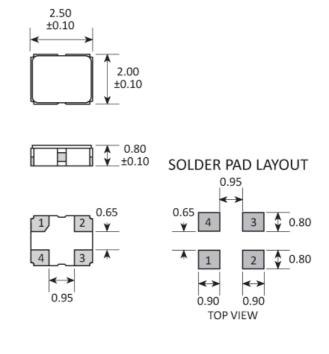
^{*}Frequency stability is inclusive of calibration @ 25°C, operating temperature range, supply voltage change, load change, shock and vibration



SPECIFICATIONS

Frequency range	0.75 ~ 50.0MHz					
Dimensions	2.5 x 2.0 x 0.9mm					
Storage temperature	-55 to +100°C					
range						
Supply voltage (V _{DD})	+1.2V (±5%)					
Supply current	2.5mA max (≤40.0MHz)					
	3.5mA max (>40.0 ~ 50.0MHz)					
Logic levels	'0' level = 10%V _{DD} max					
	'1' level = 90%V _{DD} min					
Start up time	10ms max					
Waveform symmetry	40:60 @ 50%V _{DD}					
Driving ability	15pF CMOS					
Rise / fall time	10ns max					
Enable / disable function	Tristate (control via pad 1)					
	E/D times 10ms / 200ns					
Period jitter RMS	8ps max					
Phase jitter RMS	1ps max, 12kHz~20MHz					
Ageing	±5ppm / year max					
Net mass	17.7mg					

PACKAGE DRAWING



PAD	CONNECTION
1	Enable/Disable
2	Ground
3	Output
4	Supply

Dimensions in mm



ORDERING INFORMATION

To request a quotation for the GXO-3201E please use the configurable options form to choose the options you require and then submit your configured product to our team. Our expert advisers are always happy to help with your requirements and can be contacted on +44 1460 256 100 or at sales@golledge.com.

Following product selection you will be issued with a seven character Golledge part number. Your Golledge part number is the internationally accepted Golledge manufacturing part number (MPN) that should be used for all project documentation, including bills of materials (BoMs) and purchase orders.

If you have any queries regarding any of our documentation our dedicated sales team will be happy to help.

ENABLE / DISABLE FUNCTION

Input (pad 1)	Output (pad 3)					
Open	Enabled					
'1' level	Enabled					
'O' level	High Impedance					

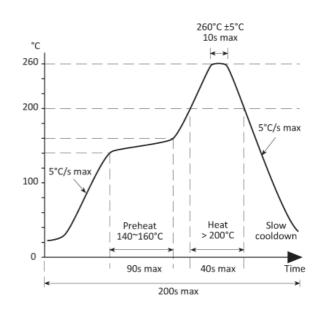
MARKING

FREQUENCY S DC Marking type: Laser

DC = Date Code in YM, eg. "GF" = Jun 2017

		Α	В	С	D	Ε	F	G	Н	J	K	L	M
	Υ	1	2	3	4	5	6	7	8	9	0		
	М	Jan	Feb	Mar	Apr	May	Jun	Jul	Aug	Sep	Oct	Nov	Dec

SOLDERING PROFILE





TAPE & REEL SPECIFICATION

2.0 2.0 1.1Ø 1.5Ø 1.75 3.5 2.7 2.0 2.0 1.1Ø 1.5Ø 1.5Ø 1.0 8.0 ±0.05 FEED 9.0 ±1.0 13Ø 60Ø ±1.0 Dimensions in mm

HANDLING & STORAGE



Human Body Model (HBM) 1A (250V to <500V)



Moisture Sensitivity Level (MSL): 1 (or not applicable)

CONSTRUCTION

Ceramic body with gold-plated pads Metal lid, seam sealed

COMPLIANCE

Please refer to our **DOCUMENTS** section for more information.



Lead-free (< 0.1% by weight)



RoHS compliant with no exemptions.



REACH compliant.



Free of conflict minerals.



Free from halogens.



Free from ozone-depleting substances.