

GVXO-37N

VCXO - Complementary ECL, VHF Range, Negative Supply

- Fundamental mode crystal up to 50MHz
- Complementary ECL output
- Fast rise / fall times
- Enable / disable tristate function
- Metal SM package with glass epoxy base



CONFIGURABLE OPTIONS	
Parameter	Option Code
Frequency	
Frequency pullability	
±100ppm min	
Frequency stability	
* see note below	
±50ppm max	

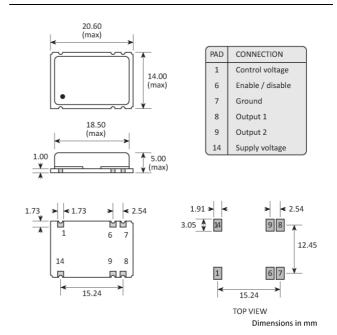
^{*} Frequency stability is inclusive of calibration @ 25°C, operating temperature range, supply voltage change, load change and ageing, with V_{CTL} = 2.5V



SPECIFICATIONS

Frequency range	12.0 ~ 170MHz
Dimensions	20.6 x 14.0 x 5.0mm
Voltage control (V _{CTL})	+2.5V ±2.0V, 10% linearity, +ve slope
Operating temperature range	-10 to +70°C
Storage temperature range	-40 to +85°C
Supply voltage	-5.2V (±5%)
Supply current	80mA max
Output	Complementary ECL
Test load	$R_{TT} = 50\Omega$ $V_{TT} = -2.0V$
Logic levels	'0' level = -1.60V max '1' level = -1.02V min
Waveform symmetry	40:60 max @ 50%V _{P-P}
Start up time	10ms max
Rise / fall time	0.5ns max (20% ~ 80%V _{P-P})
Enable / disable function	Control via pad 6
Soldering condition	Reflow, 240°C max

PACKAGE DRAWING





ORDERING INFORMATION

To request a quotation for the GVXO-37N please use the configurable options form to choose the options you require and then submit your configured product to our team. Our expert advisers are always happy to help with your requirements and can be contacted on +44 1460 256 100 or at sales@golledge.com.

Once we've received your request our expert team will then produce a quotation tailored to meet your needs using the option codes you've selected.

Following product selection you will be issued with a seven character Golledge part number. Your Golledge part number is the internationally accepted Golledge manufacturing part number (MPN) that should be used for all project documentation, including bills of materials (BoMs) and purchase orders.

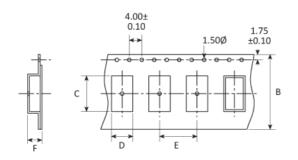
If you have any queries regarding any of our documentation our dedicated sales team will be happy to help.

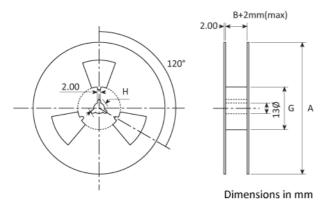
ENABLE / DISABLE FUNCTION

Input (pad 6)	Output 1 (pad 8)	Output 2 (pad 9)
Open	Active	Active
'1' level V _{IH}	High ('1')	Low ('0')
'0' level V _{IL}	Active	Active

'0' level = $V_{IL} \le -1.60V$, '1' level = $V_{IH} \ge -1.02V$

TAPE & REEL SPECIFICATION





A:330 / B:32 / C:21.1 / D:14.6 / E:20 / F:5.2 / G:100 / H:21

HANDLING & STORAGE



Human Body Model (HBM) 1A (250V to <500V)



Moisture Sensitivity Level (MSL): 1 (or not applicable)



CONSTRUCTION

Metal can with glass epoxy base

COMPLIANCE



RoHS compliant with no exemptions.

See our

declaration



REACH compliant. See our statement



Au Ta Sn W Free of conflict minerals. See our declaration



Free of Halogens. See our declaration



Free of Ozone-depleting substances. <u>See our</u>

declaration