


GTXO-C75L

3.3V SM Low Jitter TCXO with CMOS

Output

- 3.3V supply voltage
- Low power consumption
- Enable / disable tristate function
- Low phase noise and jitter
- Excellent frequency stability



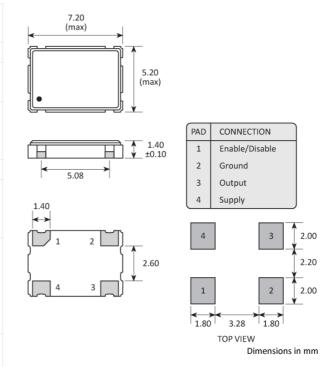
CONFIGURABLE OPTIONS	
Parameter	Option Code
Frequency	
Temperature stability	
Any	
±3.0ppm max	К
±2.5ppm max	J
Temperature range	
Any	
0 to +50°C	R
-10 to +60°C	С
-20 to +70°C	N
-30 to +75°C	S
-40 to +85°C	I



SPECIFICATIONS

Frequency range	4.0 ~ 54.0MHz
Dimensions	7.0 x 5.0 x 1.5mm
Calibration	±2.0ppm @ +25°C ±3°C 60mins after reflow
tolerance	
Storage	-40 to +125°C
temperature	
range	
Ageing	±1.0ppm max first year
Supply	+3.3V (±5%)
voltage	
(V _{DD})	
Supply	4.0 mA max, 4.0 ~ 10.0MHz
current	4.8mA max, >10.0 ~ 20.0MHz
	5.5mA max, >20.0 ~ 30.0MHz
	6.0mA max, >30.0 ~ 40.0MHz
_	7.0mA max, >40.0 ~ 54.0MHz
Frequency	±0.2ppm, V _{DD} ±5%
vs supply	
voltage	
Driving ability	15pF CMOS
Logic levels	'0' level = 10%V _{DD} max
	'1' level = 90%V _{DD} min
Waveform	45:55 @ 50%V _{DD}
symmetry	
Rise / fall	5ns max
time	
Frequency	± 0.2 ppm, Z _L $\pm 10\%$
vs load	
Enable /	Tristate (control via pad 1)
disable	
function	
Standby	10μA max
current	445 10 41 0 40111
Phase noise	-145dBc/Hz @ 10kHz
(typ)	20.5 6.05
Period jitter	3ps typ
RMS	

PACKAGE DRAWING





ORDERING INFORMATION

To request a quotation for the GTXO-C75L please use the configurable options form to choose the options you require and then submit your configured product to our team. Our expert advisers are always happy to help with your requirements and can be contacted on +44 1460 256 100 or at sales@golledge.com.

Following product selection you will be issued with a seven character Golledge part number. Your Golledge part number is the internationally accepted Golledge manufacturing part number (MPN) that should be used for all project documentation, including bills of materials (BoMs) and purchase orders.

If you have any queries regarding any of our documentation our dedicated sales team will be happy to help.

ENABLE / DISABLE FUNCTION

Input (pad 1)	Output (pad 3)				
Open	Enabled				
'1' level	Enabled				
'0' level	High Impedance				

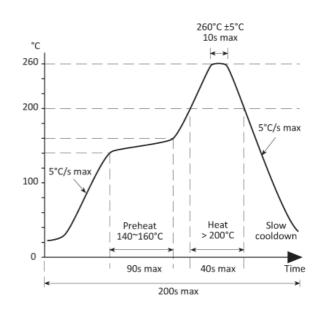
MARKING

S FREQUENCY CTO DC Marking type: Laser

DC = Date Code in YM, eg. "GF" = Jun 2017

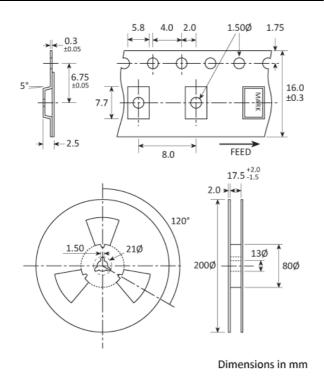
	Α	В	С	D	Ε	F	G	Н	J	K	L	М
Υ	1	2	3	4	5	6	7	8	9	0		
M	Jan	Feb	Mar	Apr	May	Jun	Jul	Aug	Sep	Oct	Nov	Dec

SOLDERING PROFILE





TAPE & REEL SPECIFICATION



HANDLING & STORAGE



Human Body Model (HBM) 1A (250V to <500V)



Moisture Sensitivity Level (MSL): 1 (or not applicable)

CONSTRUCTION

Ceramic body with gold-plated pads Metal lid, seam sealed

COMPLIANCE



Lead-free (< 0.1% by weight)



RoHS compliant with no exemptions. See

See our

declaration



REACH compliant. See our statement



Free of conflict minerals. See our declaration



Free of Halogens. See our declaration



Free of Ozone-depleting substances. <u>See our</u>

declaration