

GTXO-C31L

3.3V Low Power SM TCXO with CMOS Output

- 3.3V supply voltage
- Low power consumption
- Enable / disable tristate function
- Low phase noise and jitter
- Excellent frequency stability

CONFIGURABLE OPTIONS



Parameter	Option Code
Frequency	
Temperature stability	
Any	
±3.0ppm max	К
±2.5ppm max	J
Temperature range	
Any	
0 to +50°C	R
-10 to +60°C	C
-20 to +70°C	N
-30 to +75°C	S
-40 to +85°C	I



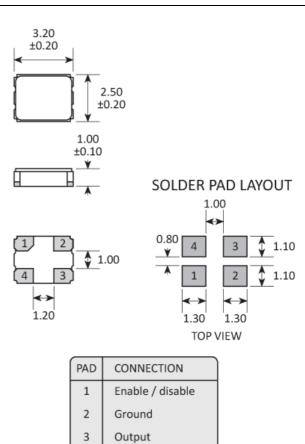
SPECIFICATIONS

Frequency range	4.0 ~ 54.0MHz
Dimensions	3.2 x 2.5 x 1.1mm
Calibration tolerance	±2.0ppm @ +25°C ±3°C 60mins after reflow
Storage temperature range	-40 to +125°C
Ageing	±1.0ppm max first year
Supply voltage (V _{DD})	+3.3V (±5%)
Supply	4.0 mA max, 4.0 ~ 10.0MHz
current	4.8mA max, >10.0 ~ 20.0MHz
	5.5mA max, >20.0 ~ 30.0MHz
	6.0mA max, >30.0 ~ 40.0MHz
	7.0mA max, >40.0 ~ 54.0MHz
Frequency vs supply voltage	±0.2ppm, V _{DD} ±5%
Driving ability	15pF CMOS
Logic levels	'0' level = 10%V _{DD} max
-	'1' level = 90%V _{DD} min
Waveform symmetry	45:55 @ 50%V _{DD}
Rise / fall time	5ns max
Frequency vs load	±0.2ppm, Z _L ±10%
Enable / disable function	Tristate (control via pad 1)
Standby current	10µA max
Phase noise (typ)	-145dBc/Hz @ 10kHz
Period jitter RMS	Зрѕ tур

PACKAGE DRAWING

4

Supply



Dimensions in mm



ORDERING INFORMATION

To request a quotation for the GTXO-C31L please use the configurable options form to choose the options you require and then submit your configured product to our team. Our expert advisers are always happy to help with your requirements and can be contacted on +44 1460 256 100 or at sales@golledge.com.

Following product selection you will be issued with a seven character Golledge part number. Your Golledge part number is the internationally accepted Golledge manufacturing part number (MPN) that should be used for all project documentation, including bills of materials (BoMs) and purchase orders.

If you have any queries regarding any of our documentation our dedicated sales team will be happy to help.

MARKING

S FREQUENCY CTO DC

DC = Date Code in YM, eg. "GF" = Jun 2017

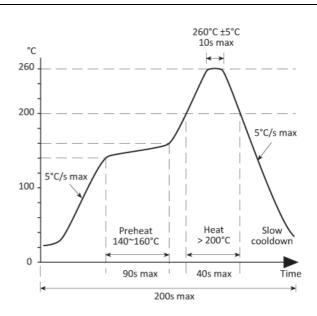
	Α	В	С	D	E	F	G	н	J	К	L	м
Y	1	2	3	4	5	6	7	8	9	0		
М	Jan	Feb	Mar	Apr	May	Jun	Jul	Aug	Sep	Oct	Nov	Dec

Marking type: Laser

ENABLE / DISABLE FUNCTION

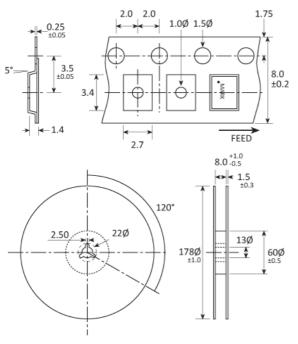
Input (pad 1)	Output (pad 3)
Open	Enabled
'1' level	Enabled
'0' level	High Impedance

SOLDERING PROFILE





TAPE & REEL SPECIFICATION



Dimensions in mm

CONSTRUCTION

Ceramic body with gold-plated pads Metal lid, seam sealed

HANDLING & STORAGE

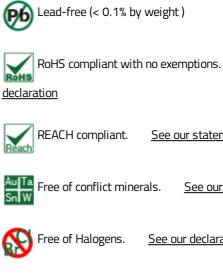


Human Body Model (HBM) 1A (250V to <500V)

	- C.			
	_	_		
				L.
-	•.	~	. 1	
-	_	π.		
			-	

Moisture Sensitivity Level (MSL): 1 (or not applicable)

COMPLIANCE



See our statement

See our declaration

See our

See our



See our declaration

