

CC2A-T1A

High Frequency Fundamental SM Crystal -55 to +125°C

- Suitable for Avionics, Sat Comms etc
- Military temperature range -55+125°C option
- High stability & low ageing
- High shock & vibration resistance
- Fundamental mode up to 70MHz



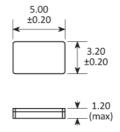
CONFIGURABLE OPTIONS	
Parameter	Option Code
Frequency	
Temperature stability	
Any	
±50ppm over -40 to +85°C	TA
±80ppm over -40 to +125°C	ТВ
±100ppm over -55 to +125°C	TC
Circuit condition	
20pF	

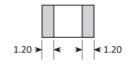


SPECIFICATIONS

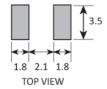
_	
Frequency range	12.0 ~ 70.0MHz
Dimensions	5.0 x 3.2 x 1.2mm
Calibration	±50ppm
tolerance (@	
25°C)	
Storage	-55 to +125°C
temperature	
range	
Oscillation	Fundamental
mode	
Equivalent	60Ω typ, 100Ω max (12.0 ~ 13.99MHz)
series	40Ω typ, 80Ω max (14.0 ~ 17.99MHz)
resistance	20Ω typ, 60Ω max (18.0 ~ 23.99MHz)
	15Ω typ, 50Ω max (24.0 \sim 39.9MHz)
	10Ω typ, 40Ω max ($40.0 \sim 70.0$ MHz)
Motional	3fF typ, 5fF max (12.0 ~ 13.99MHz)
capacitance (C ₁)	5fF typ, 8fF max (14.0 ~ 17.99MHz)
	8fF typ, 10fF max (18.0 ~ 23.99MHz)
	10fF typ, 12fF max (24.0 ~ 39.9MHz)
	12fF typ, 14fF max (40.0 ~ 70.0MHz)
Static	2.0pF typ (12.0 ~ 13.99MHz)
capacitance (C ₀)	2.5pF typ (14.0 ~ 17.99MHz)
	3.0pF typ (18.0 ~ 23.99MHz)
	4.0pF typ (24.0 ~ 39.9MHz)
	5.0pF typ (40.0 ~ 70.0MHz)
Ageing	±3ppm max first year
Test drive level	100μW typ, 250μW max
Shock	5,000g, 0.3ms, ½ sine
resistance	
Vibration	20g rms 10.0 ~ 2,000Hz
resistance	
Terminations	Gold flashed pads
Soldering	260°C, 20s max
condition	

PACKAGE DRAWING





SOLDER PAD LAYOUT



Dimensions in mm



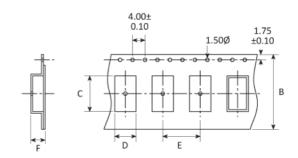
ORDERING INFORMATION

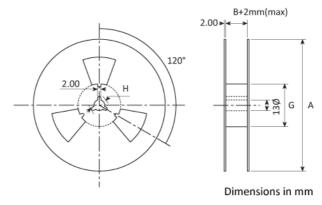
To request a quotation for the CC2A-T1A please use the configurable options form to choose the options you require and then submit your configured product to our team. Our expert advisers are always happy to help with your requirements and can be contacted on +44 1460 256 100 or at sales@golledge.com.

Following product selection you will be issued with a seven character Golledge part number. Your Golledge part number is the internationally accepted Golledge manufacturing part number (MPN) that should be used for all project documentation, including bills of materials (BoMs) and purchase orders.

If you have any queries regarding any of our documentation our dedicated sales team will be happy to help.

TAPE & REEL SPECIFICATION





A:178* B:12 C:5.3 D:3.5 E:8 F:1.4 G:80 H:21
*Larger reel size available. Please ask for details

HANDLING & STORAGE



Human Body Model (HBM) 1A (250V to <500V)



Moisture Sensitivity Level (MSL): 1 (or not applicable)

CONSTRUCTION

Ceramic base and lid



COMPLIANCE



Lead-free (< 0.1% by weight)



RoHS compliant with no exemptions. <u>See our</u>

declaration



REACH compliant. See our statement



Au Ta Sn W Free of conflict minerals. See our declaration



Free of Halogens. <u>See our declaration</u>



Free of Ozone-depleting substances. <u>See our</u>

declaration