

MCSO1V

3.3V Low Frequency CMOS Oscillator


with Military -55+125°C

Temperature Range

- Military temperature range -55+125°C option
- 3.3V supply voltage
- Excellent shock & vibration resistance
- Enable / disable tristate option
- Optional tinned pads (Ag/Cu/Zn)

CONFIGURABLE OPTIONS

Parameter	Option Code
Frequency	
Frequency stability	
Any	
±100ppm	
±50ppm	Т
Operating temperature range	
Any	
0 to +70°C	А
-40 to +85°C	В
-55 to +125°C	С
Enable / disable function	
Any	
None (pad 1 NC)	
Tristate* (control via pad 1)	E
* not available under 500kHz	
Terminations	
Any	
Gold plated pads	
Tinned pads (Ag/Cu/Zn)	Т

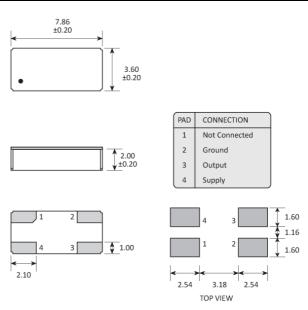




SPECIFICATIONS

Frequency range	10.0kHz ~ 20.0MHz	
Dimensions	7.86 x 3.60 x 2.20mm	
Supply voltage (V _{DD})	+3.3V (±5%)	
Storage temperature range	-65 to +125°C	
Supply current	1mA max (@32.768kHz)	
	4mA max (≤10MHz)	
	5mA max (>10MHz)	
Driving ability	CMOS	
Load	3pF min, 47pF max	
Logic levels	'0' level = +0.4V max	
	'1' level = V_{DD} -0.5V min	
Start up time	5ms max	
Waveform symmetry	40:60 max @ 50%V _{DD}	
Rise / fall time	7ns max	
	150ns max@ 32.768kHz	
Shock resistance	5,000g, 0.3ms ½-sine	
Vibration resistance	20g rms 10.0 ~ 2,000Hz	
Soldering condition	260°C, 10 sec max	

PACKAGE DRAWING



A 47nF ceramic capacitor must be connected between GND and VDD Dimensions in mm

ORDERING INFORMATION

To request a quotation for the MCSO1V please use the configurable options form to choose the options you require and then submit your configured product to our team. Our expert advisers are always happy to help with your requirements and can be contacted on +44 1460 256 100 or at sales@golledge.com.

Following product selection you will be issued with a seven character Golledge part number. Your Golledge part number is the internationally accepted Golledge manufacturing part number (MPN) that should be used for all project documentation, including bills of materials (BoMs) and purchase orders.

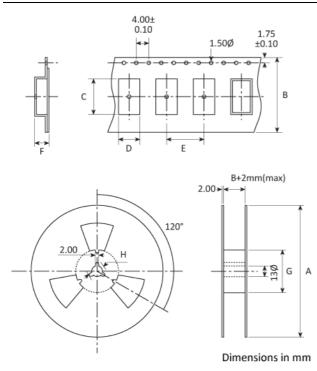
If you have any queries regarding any of our documentation our dedicated sales team will be happy to help.

ENABLE / DISABLE FUNCTION

Input (pad 1)	Output (pad 3)
Open	Enabled
'1' level	Enabled
'0' level	High Impedance



TAPE & REEL SPECIFICATION



A:330 B:16 C:8.5 D:4.4 E:8 F:2 G:80 H:21

CONSTRUCTION

Ceramic base with kovar lid

HANDLING & STORAGE



Human Body Model (HBM) 1A (250V to <500V)

-		
-	_	
	<i>.</i>	•

Moisture Sensitivity Level (MSL): 1 (or not applicable)

COMPLIANCE



Lead-free (< 0.1% by weight)

RoHS compliant with no exemptions.

declaration



REACH compliant. <u>See our statement</u>



Free of conflict minerals. <u>See our declaration</u>

See our



Free of Halogens. <u>See our declaration</u>



Free of Ozone-depleting substances. <u>See our</u>

declaration